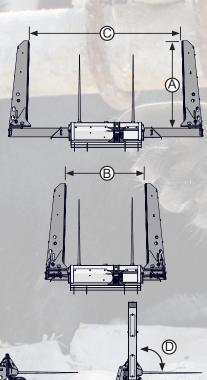

Specifications

WTR410 FOR 4' DEEP ROUND BALES AND 4' LARGE SQUARE BALES

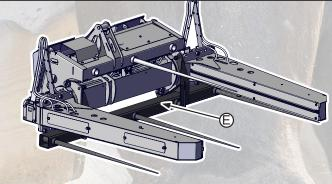
WTR510 FOR 5' DEEP ROUND BALES



	WTR410	WTR410	WTR510	WTR510
	Narrow	Wide	Narrow	Wide
A	58"		70"	
B - Retracted	53.5"	63.5"	53.5"	63.5"
C - Extended	101.5"	111.5"	101.5"	111.5"
D - Rotation	90° Arm Rotation Upwards			
Weight	1,000 lbs		1,200 lbs	
Handling Capacity	3,000 lbs			
Spears	Heat Treated and Forged			
Spear Adapters	1-1/4" Taper Threaded Style			
E - Lower Spear Mount	Optional (up to 5 addtional spears)			
Tractor Adapters	Euro	John Dee	re 600 Ski	d Steer



Two mounting options for arms to widen or narrow squeeze



Due to different variations in tractors and skid steers in hydraulic options hoses and couplers are not included.

Supply hoses from tractor to WTR are not included. Manifold fittings are -8 (1/2") flat face oring.













1010 1st Avenue, Nezperce, Idaho 83543 www.hillcotechnologies.com sales@hillcotechnologies.com | 800.937.2461

Uses & Benefits

How it Works



Round bales can be dropped into feed pens without the need to get out of the tractor and cut the bale yourself.

Expedite the grinding process by transporting, cutting, and dumping bales into your tub grinder.





Square bales can be fed into feed pens without the need to get out of the tractor and cut the bale yourself.

Animal Health

Plastic wraps have been shown to have significant impact on the heath of the cattle. Check out this article from Hay and Forage Grower: Net Wrap Accumulates in Cows Fed Ground Hay.

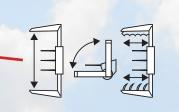
Operator Safety

Falls from machinery and injury from animals are some of the most common injuries on the farm. The WTR keeps the operator inside the cab at all times.

Increased Efficiency

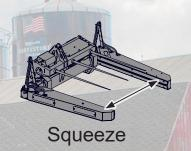
The ability to automatically remove net wrap saves valuable time when compared to manually cutting and removing net wrap by hand.

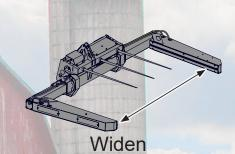





The switch box allows you to control the Arm Rotate, Arm Squeeze, and Cut functions of the WTR.

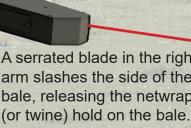








Retractable hooks collect and hold the netwrap or twine until it's ready to realease.

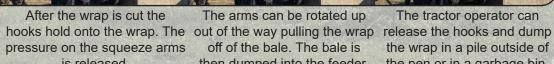


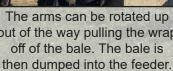
A serrated blade in the right arm slashes the side of the bale, releasing the netwraps'

The cover edge hook ensures bales with cover edge can be reached



When the bale is ready to be fed, the cutting knife and hooks are engaged cutting and grabbing the wrap.







the wrap in a pile outside of